## THE

# FRAMED 60 LAYOUT MODULE

# **120 LAYOUT**

MONOCRYSTALLINE MODULE

# 360-380W

**POWER OUTPUT RANGE** 

## 20.7% MAXIMUM EFFICIENCY

0~+5W POSITIVE POWER TOLERANCE

Founded in 1997, Trina Solar is the world's leading total solution provider for solar energy. With local presence around the globe, Trina Solar is able to provide exceptional service to each customer in each market and deliver our innovative, reliable products with the backing of Trina as a strong, bankable brand. Trina Solar now distributes its PV products to over 100 countries all over the world. We are committed to building strategic, mutually beneficial collaborations with installers, developers, distributors and other partners in driving smart energy together.

### Comprehensive Products and System Certificates

IEC61215/IEC61730/IEC61701/IEC62716 ISO 9001: Quality Management System ISO 14001: Environmental Management System ISO14064: Greenhouse Gases Emissions Verification ISO45001: Occupational Health and Safety Management System





PRODUCTS TSM-DE08M.08(II) POWER RANGE



## **High power**

- Up to 380W front power and 20.7% module efficiency with half-cut and MBB (Multi Busbar) technology bringing more BOS savings
- Lower resistance of half-cut and good reflection effect of MBB ensure high power

## High reliability

- Ensured PID resistance through cell process and module material control
- Resistant to salt, acid and ammonia
- Mechanical performance: Up to 5400 Pa positive load and 2400 Pa negative load



## **High energy generation**


- Excellent IAM and low light performance validated by 3rd party with cell process and module material optimization
- Lower temp coefficient (-0.36%) and NMOT bring more energy leading to lower LCOE
- Better anti-shading performance and lower operating temperature



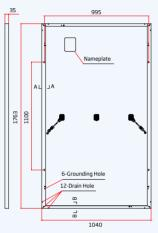
## Honey™

## **120 LAYOUT MODULE**

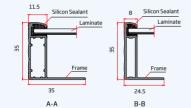
#### DIMENSIONS OF PV MODULE(mm)



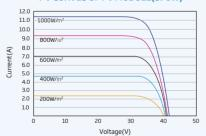
Front View




Back View

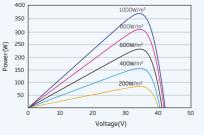


I-V CURVES OF PV MODULE(370W)



P-V CURVES OF PV MODULE(370W)







Peak Power Watts-PMAX (Wp)*	360	365	370	375	380
Power Tolerance-P <sub>MAX</sub> (W)	0~+5				
Maximum Power Voltage-V <sub>MPP</sub> (V)	33.6	33.9	34.2	34.4	34.7
Maximum Power Current-I <sub>MPP</sub> (A)	10.70	10.76	10.82	10.89	10.96
Open Circuit Voltage-Voc (V)	40.7	41.0	41.3	41.6	41.9
Short Circuit Current-Isc (A)	11.24	11.30	11.37	11.45	11.52
Module Efficiency $\eta m$ (%)	19.6	19.9	20.2	20.5	20.7

STC: Irradiance 1000W/m<sup>2</sup>, Cell Temperature 25°C, Air Mass AM1.5. \*Measuring tolerance: ±3%.

#### **ELECTRICAL DATA (NMOT)**

Maximum Power-P <sub>MAX</sub> (Wp)	272	276	280	283	288
Maximum Power Voltage-V <sub>MPP</sub> (V)	31.7	32.0	32.2	32.4	32.7
Maximum Power Current-I <sub>MPP</sub> (A)	8.57	8.62	8.67	8.73	8.80
Open Circuit Voltage-Voc (V)	38.4	38.7	39.0	39.3	39.5
Short Circuit Current-Isc (A)	9.05	9.10	9.15	9.22	9.27

NMOT: Irradiance at 800W/m<sup>2</sup>, Ambient Temperature 20°C, Wind Speed 1m/s.

MECHANICAL DATA			
Solar Cells	Monocrystalline		
Cell Orientation	120 cells (6× 20)		
Module Dimensions	1763×1040 × 35 mm (69.41× 40.94 × 1.38 inches)		
Weight	20.0 kg (44.1 lb)		
Glass	3.2mm (0.13 inches), High Transmission, AR Coated Heat Strengthened Glass		
Encapsulant Material	EVA		
Backsheet	White		
Frame	35 mm (1.38 inches) Anodized Aluminium Alloy		
J-Box	IP 68 rated		
Cables	Photovoltaic Technology Cable 4.0mm <sup>2</sup> (0.006 inches <sup>2</sup> ),		
	Portrait: N 280mm/P 280mm(11.02/11.02inches)		
	Landscape: N 1200 mm /P 1200 mm (47.24/47.24 inches)		
Connector	MC4		

\*Please refer to regional datasheet for specified connector

NMOT (Nominal Module Operating Temperature) 41°C (±3°C)

**TEMPERATURE RATINGS** 

Temperature Coefficient of PMAX

Temperature Coefficient of Voc

Temperature Coefficient of Isc

#### MAXIMUM RATINGS

Operational Temperature	-40~+85°C
Maximum System Voltage	1500V DC (IEC)
Max Series Fuse Rating	20A

(Do not connect Fuse in Combiner Box with two or more strings in parallel connection)

WARRANTY
12 year Product Workmanship Warranty
25 year Power Warranty
2% first year degradation
0.55% Annual Power Attenuation

(Please refer to product warranty for details)

PACKAGING CONFIGURATION
Modules per box: 30 pieces
Modules per 40'container: 780 pieces

CAUTION: READ SAFETY AND INSTALLATION INSTRUCTIONS BEFORE USING THE PRODUCT.

- 0.36%/°C

- 0.26%/°C

0.04%/°C

© 2020 Trina Solar Limited. All rights reserved. Specifications included in this datasheet are subject to change without notice. Version number: TSM\_EN\_2020\_A www.trinasolar.com

		1.1
<b>Trina</b> solar	<b>IB</b> S	olar